

Accredited

GCSE (9–1) Biology B (Twenty First Century Science) J257/02 Depth in biology (Foundation Tier)

F

Sample Question Paper

Date – Morning/Afternoon

Time allowed: 1 hour 45 minutes



You may use: • a scientific or graphical calculator	

First name	
Last name	
Centre number	Candidate number

INSTRUCTIONS

- Use black ink. HB pencil may be used for graphs and diagrams only.
- Complete the boxes above with your name, centre number and candidate number.
- Answer **all** the questions.
- Write your answer to each question in the space provided.
- Additional paper may be used if required but you must clearly show your candidate number, centre number and question number(s).
- Do **not** write in the bar codes.

INFORMATION

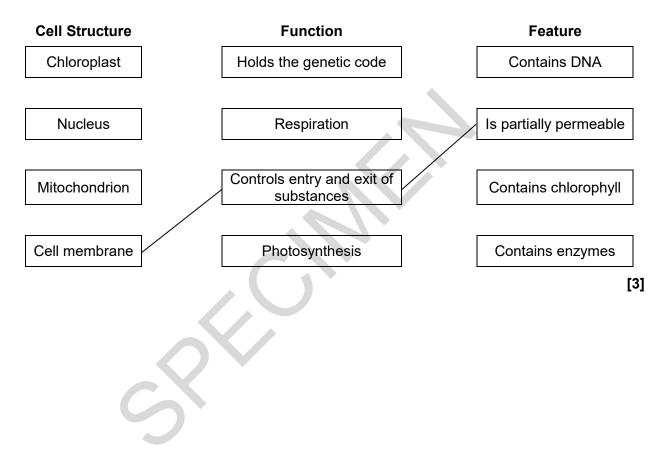
- The total mark for this paper is **90**.
- The marks for each question are shown in brackets [].
- Quality of extended responses will be assessed in questions marked with an asterisk (*).
- This document consists of 24 pages.

Answer **all** the questions.

- 1 Cells are the basic building blocks of life. They need to do many things in order to stay alive.
 - (a) Structures within cells perform a variety of functions and have features that allow them to do these jobs.

Use straight lines to complete the diagram to show which cell structure links to the **function** and the **feature** that allows that structure to do its job.

Two lines have been drawn for you.



(b) Anna and Jess are identical twins.

Their parents can easily tell the difference between them.

Explain why Anna and Jess are described as genetically identical and suggest why their parents can tell the difference between them.

[4]

- 2 It is important to keep fit and healthy.
 - (a) Read these descriptions about three different people.
 - Huw runs twice a week to keep fit. He has normal blood pressure and is not overweight.
 - Mary has the flu. She feels unwell and goes to bed with a high temperature.
 - Paolo has inherited a condition called Huntington's disease from his father.
 - (i) Use the three people described above as examples to explain the difference between health and disease.

[2]

(ii) Explain the difference between a communicable disease and non-communicable disease.

Use the three people above as examples to help you.

[2]

(iii) Sexually transmitted infections are a type of communicable disease.

Contraception prevents pregnancy and the pictures below shows various forms of contraception.

Which one also prevents the spread of sexually transmitted infections?

Explain why.





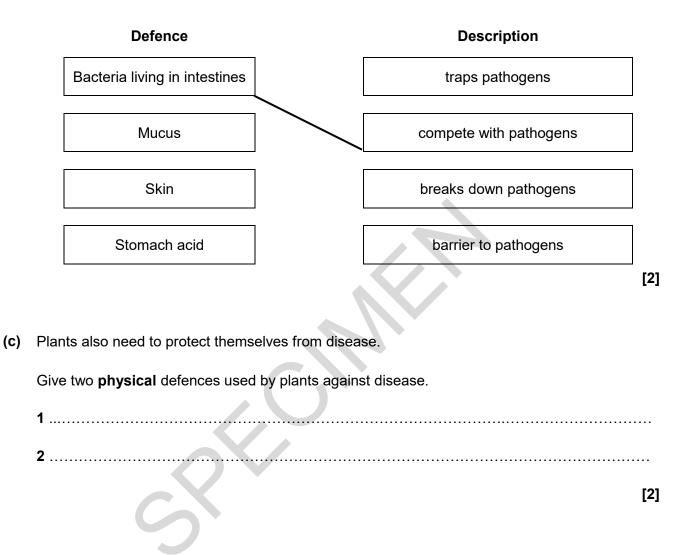




(b) Humans have defences that make it difficult for pathogens to enter.

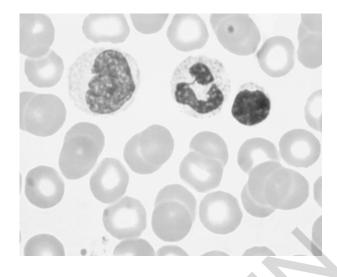
Use straight lines to link each defence to its correct description.

One line has been drawn for you.



3 (a) Blood is made up of cells, plasma and platelets.

The picture below is of blood cells as seen down a microscope.



Draw a labelled scientific drawing of a white blood cell in the space below.

Label the nucleus and cell membrane.

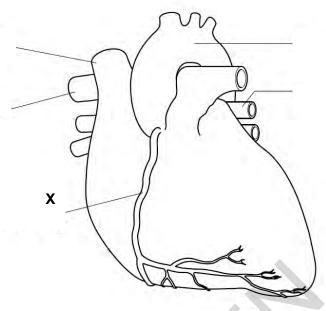


[4]

(b) There are more red blood cells than white blood cells in the blood sample above. Estimate the ratio of red blood cells to white blood cells.

.....[1]

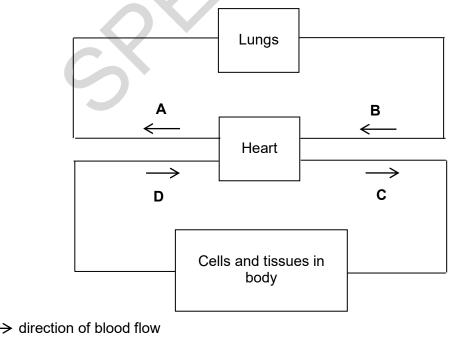
(c) The diagram below shows a mammalian heart.



- (i) Label one vessel on the heart diagram that carries deoxygenated blood. [1]
- (ii) A heart attack is caused by a blockage in the blood vessel labelled X.

Name blood vessel X.

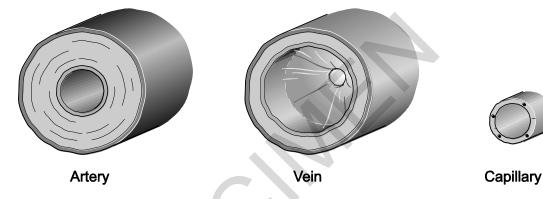
- (d) The diagram below shows some of the blood vessels, **A**, **B**, **C** and **D**, going into and out of the heart and to other parts of the body.



(i) Give the letter of a blood vessel that is an artery. [1]
(ii) Give the letter of a blood vessel that is a vein. [1]

The table below shows some data about the elasticity of arteries and veins when masses are (e)* attached to rings of the tissue.

	Length of artery (mm)		Length of vein (mm)	
Mass (g)	Artery with mass attached	Vein with mass attached	Vein once mass removed	Artery once mass removed
0 (original length)	20	21	21	20
10	45	36	36	25
20	53	38	37	27
30	58	40	39	28
40	63	41	39	33
50	65	41	41	33

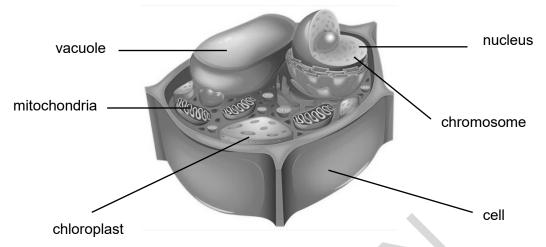


Explain how arteries, veins and capillaries are adapted to their functions.

Use the diagrams, draw conclusions from the data and use your own knowledge in your explanation.

 • • • • • •
 • • • • • • •
 [6]

- 4 The use of microscopes has greatly increased our understanding of the structure and function of the cell.
 - (a) The diagram shows a typical cell and some of the structures found inside it.



Write down the name of each structure in order, starting with the largest and ending with the smallest.

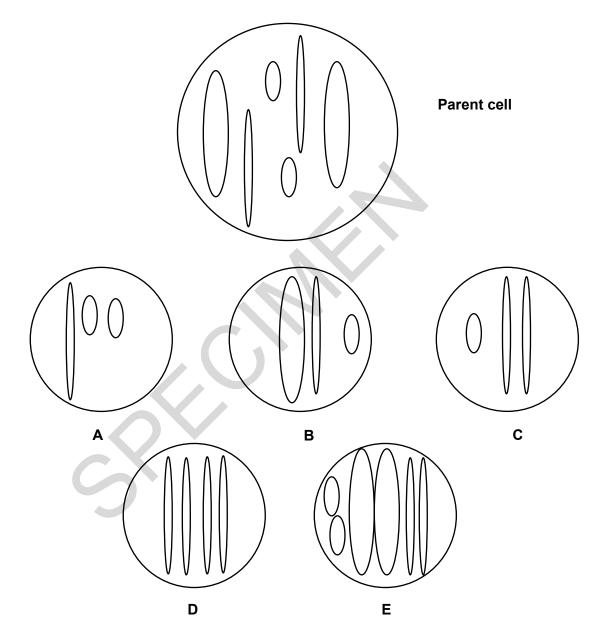
The first one has been done for you.

	Cell	
		[3]
(b)	A cell is observed to divide once every hour, doubling the total number of cells.	
	A student estimates the number of cells after ten hours to be 1024.	
	Explain why this number is an estimate and is not an exact number of cells after ten hours.	
		[2]

(c) Cells divide by mitosis or meiosis.

The diagram below shows a parent cell containing chromosomes.

Cells **A**, **B**, **C**, **D** and **E** are possible daughter cells that **could** result from either mitosis or meiosis.



Complete the table opposite by identifying the daughter cell that correctly shows the result of each type of cell division. Write the letter of the daughter cell in the column headed "Correct daughter cell".

Give reasons for your choice in the table.

Type of cell division	Correct daughter cell	Reasons for your choice
Mitosis		1.
Meiosis		1.

[5]

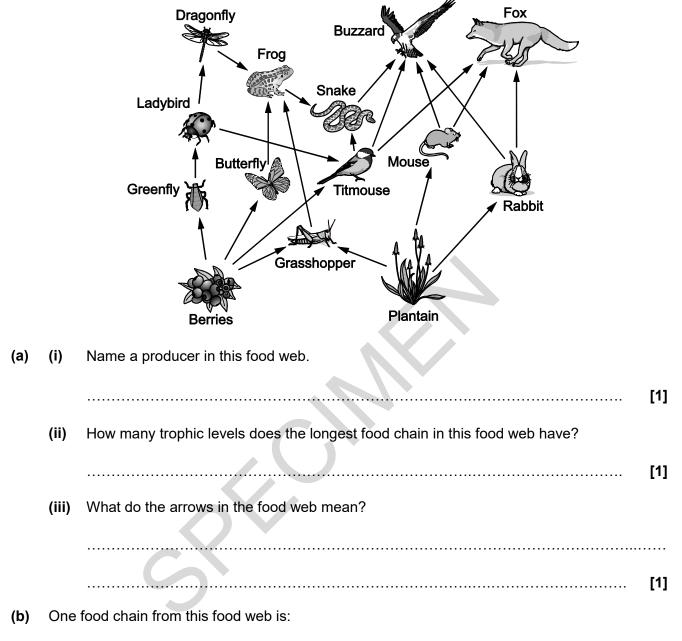
(d) A newt is a type of amphibian.

It can grow a new leg if one is damaged or bitten off by a predator.

What type of cell division does the newt use to grow a new leg?

......[1]

5 This is a food web from woodland with a pond nearby.



Berries \rightarrow Titmouse \rightarrow Fox

Draw a pyramid of biomass for this food chain in the space below.

Label your pyramid.

(c)	A gro web.	oup of students decide to investigate the populations of animals and plants in this food				
	Sugg	gest the piece of apparatus they would use to sample:				
	(i)	the small plants in the woodland.				
		[1]				
	(ii)	invertebrates, such as woodlice, on the ground in the woodland.				
		[1]				
(d)		A species of toad that liked to eat butterflies and dragonflies was introduced into this community.				
	lt ha	d skin that tasted bitter so nothing wanted to eat it.				
	Expl	ain the effect of the introduction of this toad on the food web.				
		[4]				

6 Albinism is an inherited condition where affected people are unable to make a pigment called melanin. Skin, hair and eyes may all be affected and the person will be very pale skinned with whiteblonde hair and possibly red eyes.

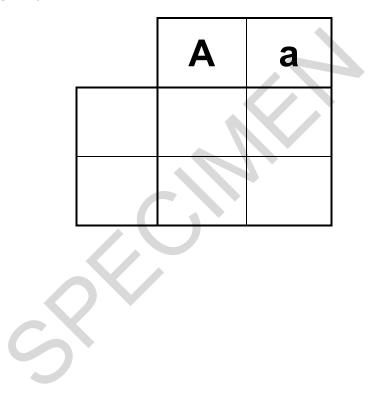
Esther and Simon's daughter, Livvy, has albinism.

Esther and Simon are both heterozygous (carriers).

(a) Complete the Punnett square below to show how Esther and Simon passed the alleles for albinism to Livvy.

Use **A** to represent the allele for normal melanin production and **a** to represent the allele for albinism.

Livvy's genotype is aa.

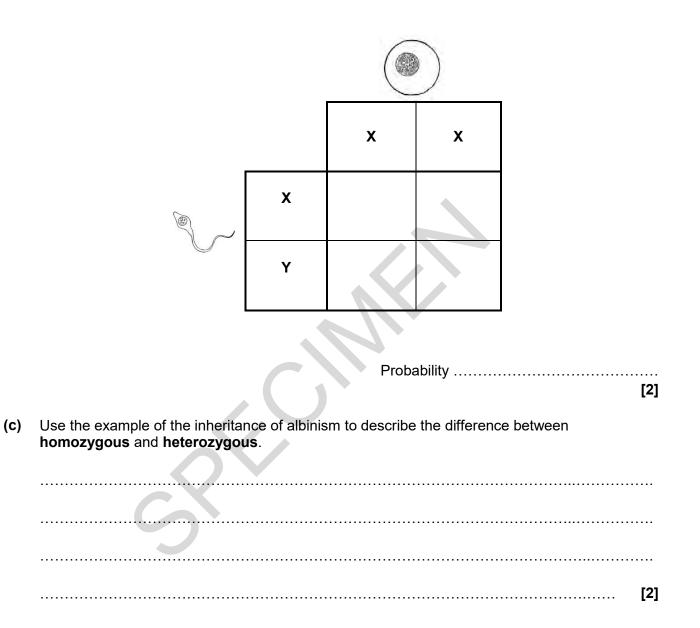


[2]

(b) In humans, sex chromosomes determine gender.

Esther and Simon are having another child.

Use the diagram below to show the probability of Esther and Simon's second child being a boy.



7 Lamarck, Darwin and Wallace were three scientists responsible for our understanding of evolution.



Jean Baptiste Lamarck

Charles Darwin



Alfred Russel Wallace

In the early 1800s, most scientists such as Lamarck thought that when organisms acquired a characteristic during their life time, they could pass this characteristic on to their offspring. He thought that the giraffe had a long neck because it stretched to reach leaves from the branches of trees. He thought that giraffes that stretched their necks the most would then pass on this characteristic to their offspring.

Darwin and Wallace did not believe this theory. They spent many years collecting different species of animals and plants from all over the world and they both came to the same conclusion.

Darwin and Wallace thought that life evolved due to a process of natural selection. Both Darwin and Wallace realised that if this process was repeated over many generations, it could lead to the wide variety of different species that we see around us today.

- (a) Today most scientists around the world believe Darwin's and Wallace's theory to be correct.
 - (i) Evaluate Lamarck's theory and suggest why most scientists now believe Darwin and Wallace's theory of evolution.

[4]
[4]

(ii) Wallace sent Darwin his ideas to check that he had not made any mistakes.

Put a tick (\checkmark) in the box next to the statement that best describes this process.

Repeatability	
Controlling variables	
Extrapolation	
Peer review	

(b) Scientists use fossils to provide evidence for evolution.

The five drawings below are of fossil skulls of horses.

The drawings, A, B, C, D and E can be used to show how horses have evolved.

The drawings are in the wrong order.

Α	В	C	D	E

Complete the boxes to show how the horses have evolved.

The first and last have been done for you.

с				В
---	--	--	--	---

[1]

(c) Describe how the fossils can be used to provide evidence for the evolution of horses.

Use ideas of similarities and differences between the drawings and your own knowledge in your answer.

- 8 A student does an experiment to find out more about how the process of osmosis works.
 - (a) The student was provided with ten pieces of potato, each about 5 cm long.

She was also given five dishes each containing a different **unknown** concentration of sugar solution.

The student put two pieces of potato in each dish and left them for 30 minutes. She then removed the potato pieces and re-measured their length.

Dishes of		Length of	Change	Deveentere			
sugar solution	Original	After 30 m	inutes in sug	in mean length	Percentage change		
Solution	original	Piece 1	Piece 2	Mean	(cm)		
1	4.9	5.0	5.4	5.2	+0.3		
2	5.1	4.3	4.1	4.2	-0.9	-18.4	
3	5.0	4.8	4.4	4.6	-0.4	-8.0	
4	5.2	5.7	5.9	5.8	+0.6	+11.5	
5	4.9	4.8	4.8	4.8	-0.1	-2.0	

The student recorded the results in this table.

(i) The student has not finished working out the results.

Calculate the missing value and write it in the table.

- [2]
- (ii) The table below shows the concentration of sugar solution in each of the five dishes.Use the results from the student's experiment to show which solution was in each dish.Write down the correct dish number in the column headed "Dish".

Sugar solution concentration (mol dm ⁻³)	Dish
0.2	
0.4	
0.6	
0.8	
1.0	

(iii) The student measured the length of the pieces of potato as a quick way to obtain results.

Why does this method not measure the total change to the pieces of potato?

-[1]
- (iv) How could the student modify the experiment to show the rate of water movement by osmosis in pieces of potato?

(b) Another student did a similar experiment.

These are his results.

Sugar solution concentration (mol dm ⁻³)	Change in mean length (mm)
1.00	- 1.9
0.75	- 1.2
0.50	- 0.5
0.25	+ 0.3
0.00	+ 1.0

(i)		information	n in the table t	o label the	X and Y axis	s on the grid I	pelow.	[1]
	Y	1						
		0	0.25	0.5	0.75	1.0	x	
		-1						
		-2						
		- 3	, (
(ii)	Plot the	student's re	esults on the	grid.				[2]
(iii)	Draw a	line of best	fit on the grid					[1]
(iv)		ur graph to f nge in lengt		entration of t	he sugar so	lution where	the potato piece	s do
			sug	ar solution o	concentratio	n	mol / dm ⁻¹	³ [1]
(v)	What ca	an you conc	lude, in terms	s of osmosis	, at this con	centration?		
								[1]

[1]

9 A group of students carry out an enzyme investigation. The equation below shows the reaction.

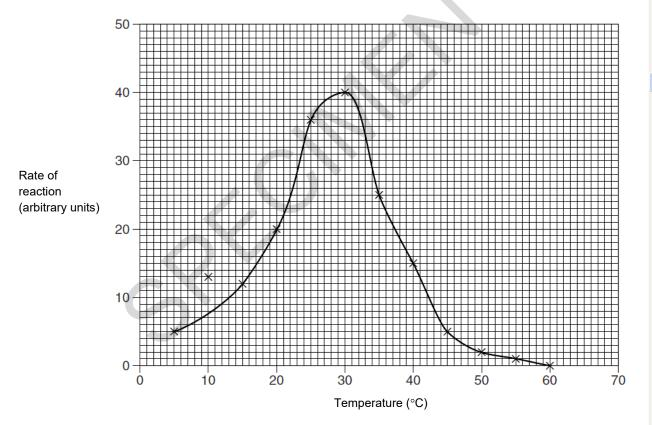
(a) Name the substrate and the enzyme in the reaction above.

Substrate:....

Enzyme:....

(b)* The students investigated the effect of temperature on the rate of the enzyme controlled reaction.

Their results are shown in the graph below.



Use the graph above to describe and explain the effect of temperature on an enzyme such as this.

		501
		 [6]
 	 	 [v]

END OF QUESTION PAPER

© OCR 2015